



MORNING MANTRA

BULLS

BEARS

TOAL & FALLING

Daily Derivatives & Market Report

June 17, 2025

MARKET COMMENTARY



Indian equity benchmarks erased early gains to end in negative territory on Tuesday amid continued tensions in West Asia. The ongoing Israel-Iran situation continued to influence investors' sentiments. After a slightly positive start, indices quickly slipped into the red and remained under pressure throughout the session, as market participants adopted a cautious approach ahead of the US Fed interest rate decision later this week. Some concern also came as exchange data showed foreign institutional investors (FIIs) offloaded equities worth Rs 2,539.42 crore on a net basis on Monday.

Some of the important factors in today's trade:

India's exports dip 2.17% to \$38.73 billion in May: Some cautiousness came as the government data showed that India's exports slipped into negative territory again, contracting 2.17 per cent year-on-year to \$38.73 billion in May due to a fall in petroleum goods' shipments, while trade deficit narrowed to \$21.88 billion during the month.

Unemployment rate rises to 5.6% in May: Traders were cautious as the government data showed that the rate of unemployment in the country, measured in monthly term, rose to 5.6 per cent in May from 5.1 per cent in April this year mainly due to seasonal variation.

Early rains dampen fuel demand growth in June: Provisional industry data showed that early rains in several parts of the country dampened fuel consumption in June, with diesel slipping to negative territory again after two months of growth.

Global front: European markets were trading in red on Tuesday after U.S. President Donald Trump urged residents of Tehran to 'immediately evacuate', signaling potential escalation of the conflict. Asian markets ended mostly in green on Tuesday, as Bank of Japan decided to maintain its interest rate and to reduce the amount of bond purchases from April next year.

MARKET SELFIE





MARKET SUMMARY

Domestic Indices	Close	Points	% Change
	01030	1 Omto	70 Offarige
SENSEX	81583.30	-212.85	-0.26
NIFTY	24583.40	-93.10	-0.37
MIDCAP	45846.36	-258.86	-0.56
SMLCAP	53212.80	-360.51	-0.67
BSEFMC	20099.21	-63.12	-0.31
HEALTHCARE	43373.22	-803.57	-1.82
AUTO	52082.14	-295.88	-0.56
POWER	6746.51	-17.85	-0.26
REALTY	7865.04	-50.73	-0.64
BSE IT	38654.35	247.00	0.64
BANKEX	62867.29	-163.93	-0.26
OIL GAS	27240.99	-252.11	-0.92
METAL	30628.63	-399.50	-1.29
INDIA VIX	14.40	-0.43	-2.93

ADVANCE - DECLINE

Index	Advance	Decline	Unchanged
NSE	939	1946	76
BSE	1497	2482	139

MARKET TURNOVER (₹ in Crs)

Segment	Current	Previous	Net %
BSE CASH	8236	6744	22
NSE CASH	103109	91121	13
NSE F&O	124160	151447	(18)

KEY INDICES RATIOS

INDEX	P/E	P/B	Dividend Yield
NIFTY	22.34	3.62	1.16
SENSEX	22.82	4.20	1.05

KEY NUMBERS TRACKER





FII - DII ACTIVITY IN CASH SEGMENT (₹ in Crs)

FII-DII*	Buy	Sell	Net
DII	18733	10936	7797
FII	13392	11776	1616

Note: FPI & DII Figures are provisional

FII ACTIVITY IN DERIVATIVES SEGMENT (₹ in Crs)

FII	Buy	Sell	Net
Ind. Futures	3549.73	3155.86	394
Ind. Options	932409.19	924297.13	8112
Stk. Futures	15099.02	16439.63	(1341)
Stk. Options	72847.98	76097.84	(3250)

PUT-CALL RATIO

Index	Current	Previous
NIFTY	0.95	1.14
BANK NIFTY	0.74	0.80

DOLLAR INDEX

Dollar Index	Current	Previous	% Change
DXY	98.12	98.00	0.12

10-YEARS G-SEC YIELD

Country	Current	Previous	% Change
INDIA	6.260	6.270	-0.18
USA	4.403	4.445	-1.06

KEY COMMODITIES TRACKER (in \$)

Commodity	Current	Change Points	% Change
Gold	3385.50	-17.60	-0.55
Silver	36.95	0.62	1.71
Crude-Oil	73.20	1.75	2.45
Brent-Crude	74.85	1.88	2.55

CURRENCY FUTURES & INDEX TRENDS TRACKER





CURRENCY FUTURES

Expiry	Close	Change Points	% Change
26 JUNE-25 USD-INR	86.29	0.2	0.23
26 JUNE-25 EUR-INR	99.81	0.04	0.04
26 JUNE-25 GBP-INR	117.03	0.07	0.06
26 JUNE-25 JPY- INR	59.71	-0.05	-0.09

INDICES - SUPPORT-RESISTANCE-PIVOT LEVELS

Index	Close	S2	S1	Pivot	R1	R2
NIFTY	24853	24715	24784	24883	24952	25051
SENSEX	81583	81170	81377	81633	81840	82097
NIFTY FUTURES	24869	24739	24804	24904	24969	25068
BANK NIFTY	55714	55385	55550	55808	55973	56232
CNX IT	39356	38757	39056	39278	39578	39799
CNX MIDCAP	58379	57869	58124	58557	58812	59245
CNX SMALLCAP	18420	18250	18335	18473	18558	18696
INDIA VIX	14.40	13.85	14.13	14.57	14.85	15.29

INDEX TREND ANALYSIS

Index	Daily	Weekly	Monthly
NIFTY	Neutral	Buy	Buy
SENSEX	Neutral	Buy	Buy
NIFTY FUTURES	Neutral	Buy	Buy
BANK NIFTY	Neutral	Buy	Buy
CNX IT	Buy	Neutral	Neutral
CNX MIDCAP	Neutral	Buy	Buy
CNX SMALLCAP	Neutral	Buy	Buy
INDIA VIX	Sell	Neutral	Neutral

SECURITIES BAN IN F&O TRADES FOR 17-06-2025

ABFRL, BSOFT, CDSL, CHAMBLFERT, HUDCO, IREDA, MANAPPURAM, RBLBANK, TITAGARH



NIFTY

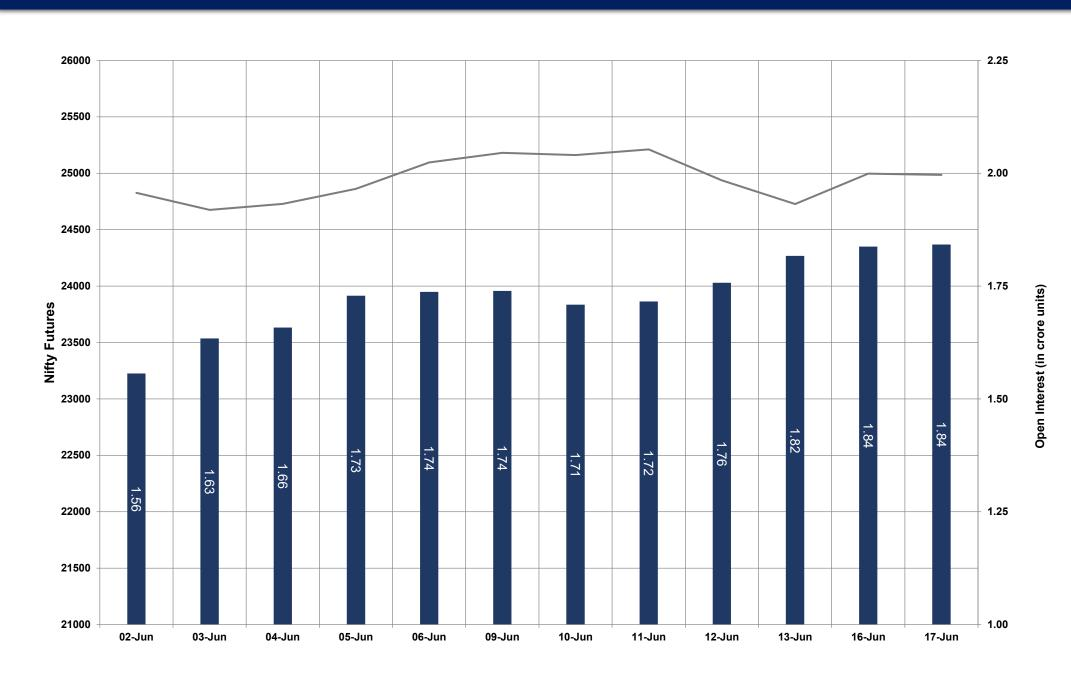


- Nifty Cash = 24853.50 (-0.37%)
- Resistance levels = 25000 and 25100
- Support levels = 24750 and 24600

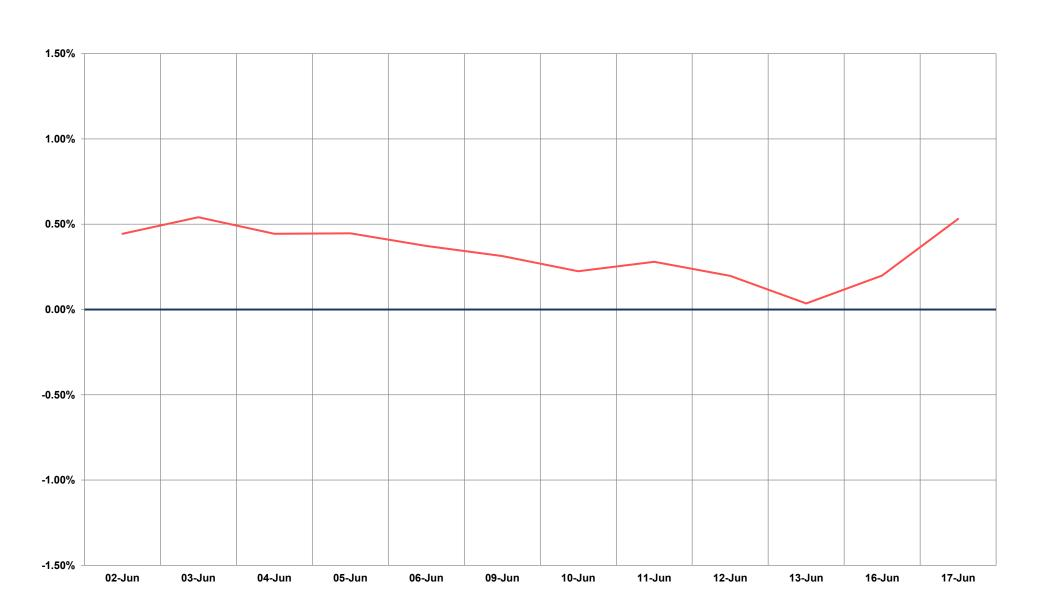




NIFTY FUTURES



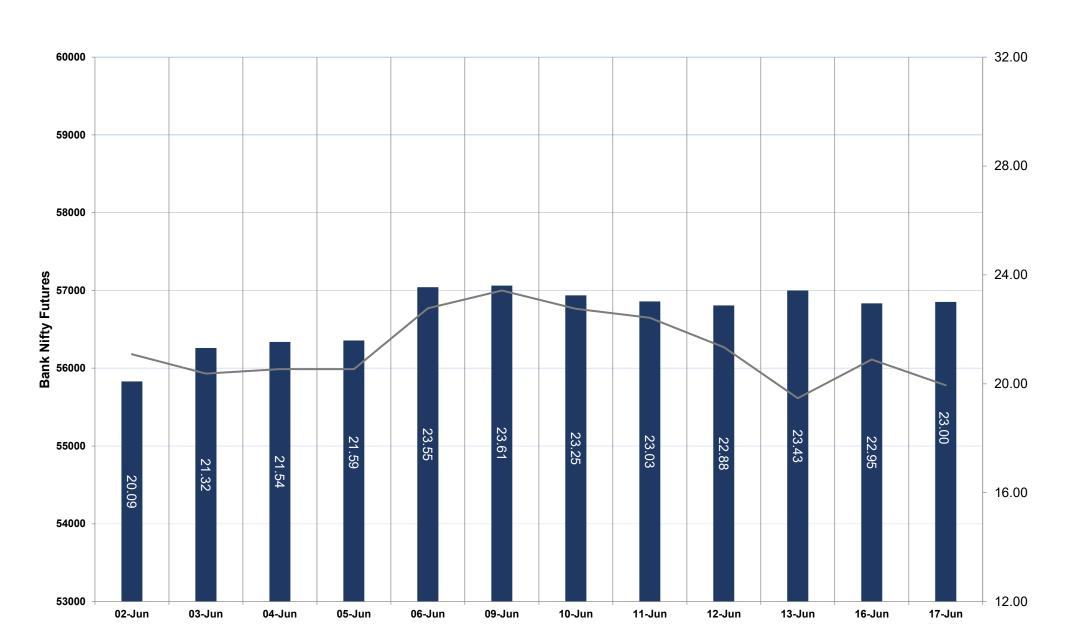
SPREAD: FUTURE & SPOT



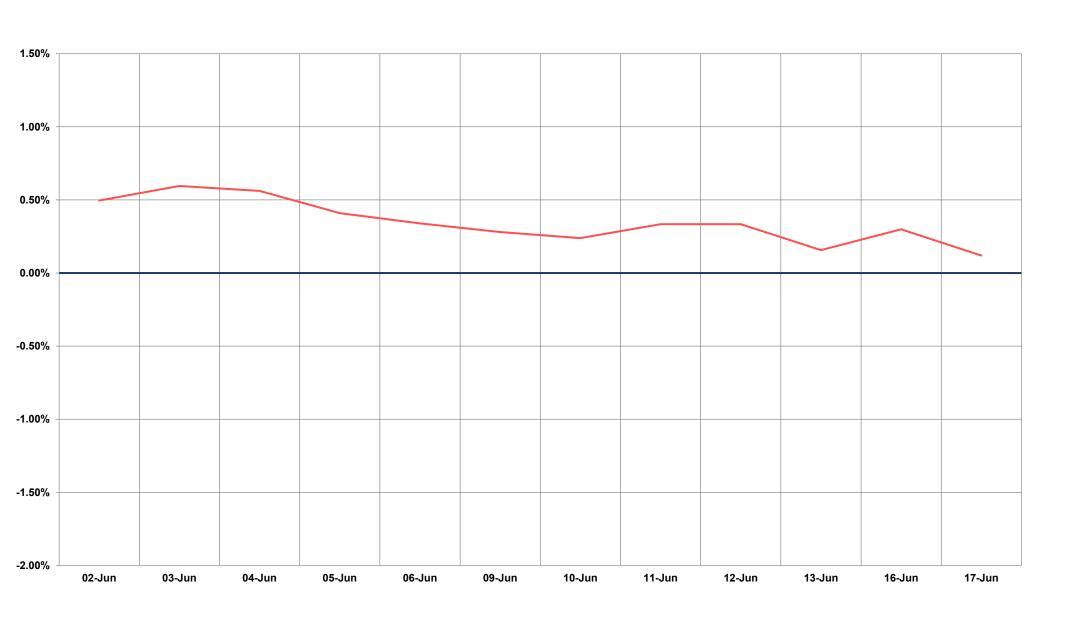




BANK NIFTY FUTURES



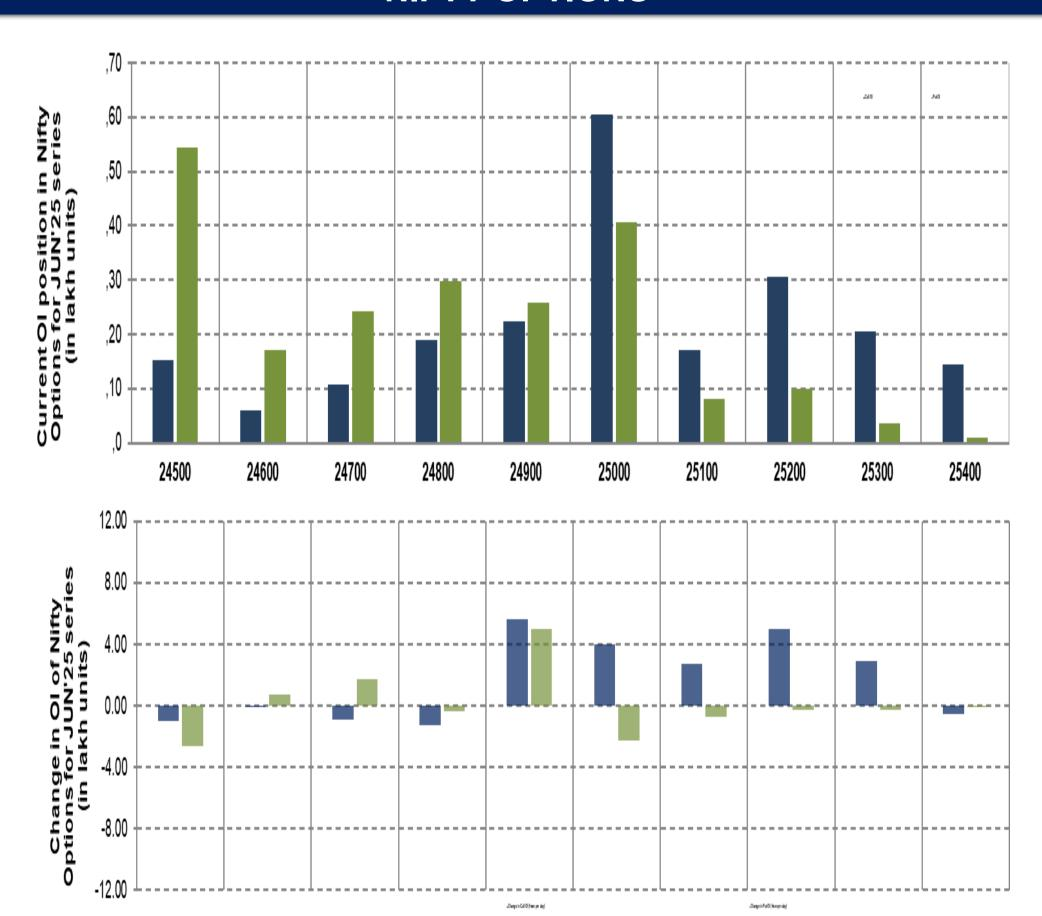
SPREAD: FUTURE & SPOT







NIFTY OPTIONS



- Most Active Nifty Call with an addition of 0.56 million in Open Interests is Strike Price of 24900
- Most Active Nifty Put with a addition of 0.49 millions in Open Interests is Strike Price of 24900
- Maximum Open Interest an outstanding was 6.05 millions for Calls at Strike Price of 25000
- Maximum Open Interest an outstanding was 5.43 millions for puts at Strike Price of 24500

Disclaimer



The Information provided by SMS or in newsletter or in any document has been prepared by Shah Investor's Home Ltd (SIHL). The Information provided by SMS or in newsletter does not constitute an offer or solicitation for the purchase or sale of any financial instrument or as an official confirmation of any transaction. The information contained herein is from publicly available data or other sources believed to be reliable, but we do not represent that it is accurate or complete and it should not be relied on as such. SIHL or any of its affiliates/ group companies shall not be in any way responsible for any loss or damage that may arise to any person from any error in the information contained in this report or SMS. This Information provided by SMS, reports or in newsletter is provided for assistance only and is not intended to be and must not alone be taken as the basis for an investment decision. The user assumes the entire risk of any use made of this information. Each recipient of this Information provided by SMS, report or in newsletter should make such investigation as it deems necessary to arrive at an independent evaluation of an investment in the securities of companies referred to in this information provided by SMS, report or in newsletter (including the merits and risks involved), and should consult his own advisors to determine the merits and risks of such investment. The investment discussed or views expressed may not be suitable for all investors. This information is strictly confidential and is being furnished to you solely for your information.

The information should not be reproduced or redistributed or passed on directly or indirectly in any form to any other person or published, copied, in whole or in part, for any purpose. The information provided by report or SMS is not directed or intended for distribution to, or use by, any person or entity who is a citizen or resident of or located in any locality, state, country or other jurisdiction, where such distribution, publication, availability or use would be contrary to law, regulation or which would subject SIHL and affiliates/ group companies to any registration or licensing requirements within such jurisdiction. The distribution of this Information provided by SMS or in newsletter in certain jurisdictions may be restricted by law, and persons in whose possession this Information provided by SMS or in newsletter comes, should inform themselves about and observe, any such restrictions. The information given or Information provided by SMS, report or in newsletter is as of the date of the issue date of report or the date on which SMS provided and there can be no assurance that future results or events will be consistent with this information. This information is subject to change without any prior notice. SIHL reserves the right to make modifications and alterations to this statement as may be required from time to time. However, SIHL is under no obligation to update or keep the information current.

Nevertheless, SIHL is committed to providing independent and transparent recommendation to its client and would be happy to provide any information in response to specific client queries. Neither SIHL nor any of its affiliates, group companies, directors, employees, agents or representatives shall be liable for any damages whether direct, indirect, special or consequential including lost revenue or lost profits that may arise from or in connection with the use of the information. Past performance is not necessarily a guide to future performance. The disclosures of interest statements incorporated in the Information provided by SMS, report or in newsletter are provided solely to enhance the transparency and should not be treated as endorsement of the views expressed in the report. The analyst for this report certifies that all of the views expressed in this report accurately reflect his or her personal views about the subject company or companies and its or their securities, and no part of his or her compensation was, is or will be, directly or indirectly related to specific recommendations or views expressed in this report.